

L&L LOUVERS INC.

12355 DOHERTY STREET RIVERSIDE, CA. 92503 (951) 735-9300 FAX:(951)735-4628 E-MAIL: info@louver1.com

DOOR EDGES and **ASTRAGALS**

FABRICATION STANDARD FEATURES:

MATERIAL: 18 GAUGE JETKOTE

CONSTRUCTION: COUNTERSUNK MOUNTING HOLES

FINISH: DARK BRONZE OR GREY POWDER COAT

DOOR: FOR 1-3/4" THICK DOOR

FASTENERS: #8 X 3/4" FLATHEAD PHILLIPS HEAD SCREWS

OTHER OPTIONS:

MATERIALS: 18 GAUGE # 304 STAINLESS STEEL, #4 FINISH

FASTENERS: SPECIAL ORDER COLORS, COLOR CHIP MUST

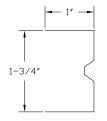
BE PROVIDED WITH ORDER. CALL FOR PRICING.

DOOR THICKNESS: CALL CUSTOMER SERVICE FOR SPECIAL

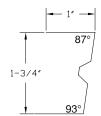
PRICING.

HARDWARE PREPS: **CUTOUT HARDWARE DETAIL SHEET**


MUST BE PROVIDED BEFORE ORDER **CAN BE RELEASED FOR PRODUCTION**



90° Edge Used on DE-90 DEA-90 & DEA 905



87°/93° Edge Used on DE,DEA,DEA-5 DE-DE, DEA-DE & DEA-DE-5

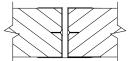


87°/93° Edge Used on DE, DEA, DEA-5 DE-DE, DEA-DE & DEA-DE-5

Metal Edges (pair) for 90° Doors

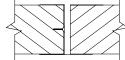


Metal Edges (pair) with Astragal for 90° Door



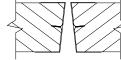
DE-905

Metal Edge with Astragal for 90° Door



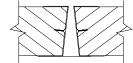
DE

Metal Edges (pair) for **Swinging Doors**



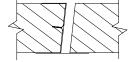
DEA

Door Edges (pair) with Astregal for Swinging Doors.



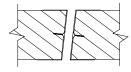
DEA-5

Metal Edges with Astragal for Swinging Doors.



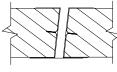
DE-DE

Metal Edges (pair) for Double Egress Door.



DEA-DE

Metal Edges (pair) With Astragal for Double Egress Doors.



DEA-DE-5

Metal Edges with Astragal for Double Egress Door

	>
///	

PROJECT:					
LOCATION:					
ARCHITECT:					
CONTRACTOR:					
CUSTOMER:		DATE:			